Outlook on projects addressing economic development in ENI CBC programmes

December 2023







Introduction

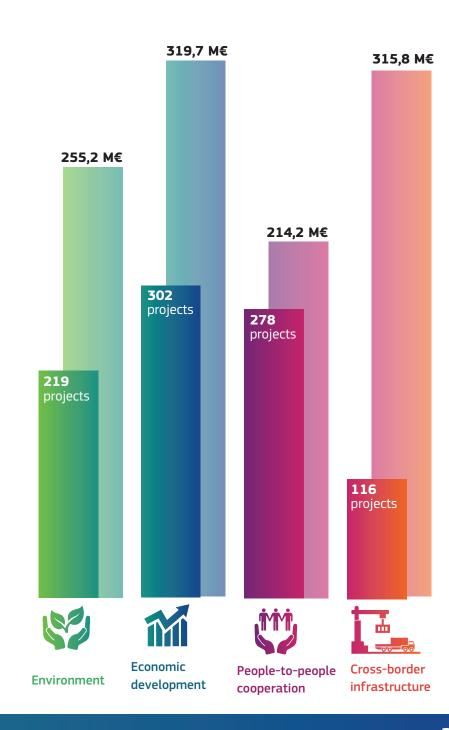
This publication discloses the contribution to the economic growth of territories as addressed by the projects financed by the fifteen cross-border cooperation programmes under the 2014-2020 European Neighbourhood Instrument (ENI CBC)*. It builds on the general thematic outlook of ENI CBC projects and programmes previously issued by TESIM, with the aim of providing more insights on the economic drive of the cross-border actions along the external borders of the European Union. Using little text and lots of graphs, each of the following pages answers a specific question, contributing to a detailed analysis of 302 economic development projects, which represent 33% of the total 915 ENI CBC financed interventions **.

After screening all programmes and analysing how the economic growth was addressed by the projects, our experts identified four thematic sub-clusters: entrepreneurship, business, skills and open innovation. This classification shows the different dimensions of the economic development and, at the same time, it bridges the commitment of territories towards the current 2021-2027 Interreg NEXT programming period, where the aim of creating a smarter Europe and its neighbourhood represents one of the pillars for the cohesion policy. It is with the purpose of paving the way to the future by taking inspiration from the experience that this publication has been issued.

We hope that this new contribution to the understanding of cross-border and transnational cooperation between the EU and its neighbourhood territories proves to be both interesting and useful.

The TESIM team

^{**} The 915 projects analysed in this publication are part of the same cohort of projects considered by our previous thematic outlooks. After the suspension of the financing agreements with Russia and Belarus referred to in the note above, 65 more projects have been financed. More than 90% of them are funded under the Estonia-Russia, Latvia-Russia and Poland-Belarus-Ukraine Programmes and they differ, by nature and circumstances, to the others. Therefore, they are not included in this study.



^{*} Within this document, the term "cross-border" applies to all types of programmes: land borders, sea-crossings and sea basins. This publication considers the fifteen 2014-2020 ENI CBC programmes, including the eight programmes directly concerned by the suspension of the financing agreements with Russia and Belarus following the Russian aggression on Ukraine of February 2022. Despite this suspension, the beneficiaries from the Member States and Norway continued implementing their parts of the projects.

Summary

The ENI CBC	economic	develor	oment	projects	at a glance

Programmes	5	Which programme is operating in each geographical area?		
	6	How are the economic development projects distributed across programmes?		
Projects	7	How are the projects distributed through the economic development sub-clusters?		
	8	How are the economic development projects distributed across geographical areas?		
	9	Which types of projects are used to address economic development cooperation?		
Budget	10	How is the budget distributed through the economic development sub-clusters?		
	11	How is the budget of economic development projects distributed across geographical areas?		
	12	How are funds allocated and distributed among economic development projects?		
Territories	13	In which territories operate more ENI CBC projects?		
	14	How are lead partners in economic development projects distributed across territories?		
	15	How are partners in economic development projects distributed across territories?		
	16	Which territories have more partners active in promoting entrepreneurship?		
	17	Which territories have more partners active in promoting business development?		
	18	Which territories have more partners active in promoting skills?		
	19	Which territories have more partners active in promoting open innovation?		
Duration	20	Which is the duration of economic development projects?		
Partners	21	Which is the number of partners involved in economic development projects?		
	22	Which kind of organisation leads and implements economic development projects?		

Youth involvement

24 In which economic development sub-cluster is the Youth more involved?

Economic development projects, from ENI CBC to Interreg NEXT

- **26** How do ENI CBC projects fit into Interreg NEXT?
- **27** How do ENI CBC economic development projects fit into Interreg NEXT?



Economic development projects at a glance





Programmes

Which programme is operating in each geographical area?

Projects are distributed within fifteen ENI CBC programmes

Northern and Baltic programmes*

Kolarctic

www.kolarctic.info

2.

Karelia

www.kareliacbc.fi

3.

South-East Finland

-Russia

www.sefrcbc.fi

Baltic

Estonia-Russia

www.estoniarussia.eu

Latvia-Russia

www.latruscbc.eu

Latvia-Lithuania

-Belarus

www.eni-cbc.eu/llb

7.

Lithuania-Russia

www.eni-cbc.eu/lr

8.

Poland-Russia

www.plru.eu

Central and Eastern European programmes

Poland-

Belarus-Ukraine

www.pbu2020.eu

10.

Hungary-

Slovakia-Romania

-Ukraine

www.huskroua-cbc.eu

11.

Romania-Ukraine

www.ro-ua.net

12.

Romania-

Republic of Moldova

www.ro-md.net

13.

Black Sea Basin

www.blacksea-cbc.net

Southern programmes

14.

Italy-Tunisia

www.italietunisie.eu

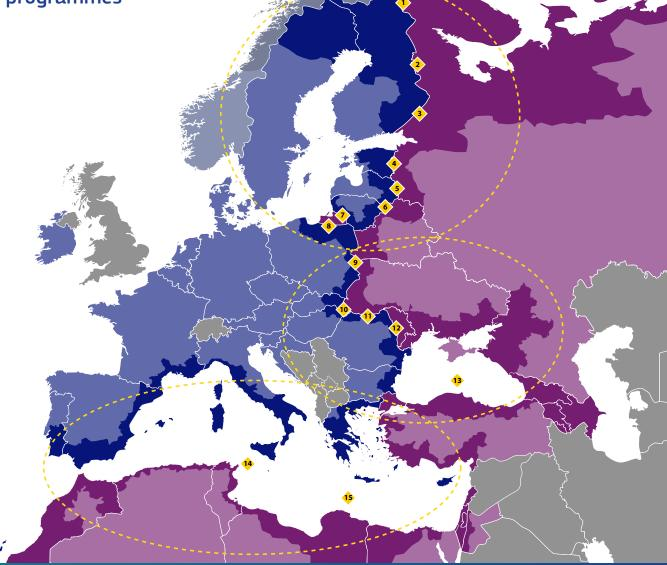
15.

Mediterranean

Sea Basin

www.enicbcmed.eu

^{*} Kolarctic, Karelia, South-East Finland-Russia,



Estonia-Russia, Latvia-Russia, Latvia-Lithuania-Belarus, Lithuania-Russia and Poland-Russia saw the suspension of the financing agreements with Russia and Belarus as a consequence of the Russian aggression on Ukraine of February 2022.



ogrammes

How are the economic development projects distributed across programmes?



Environment



Economic development



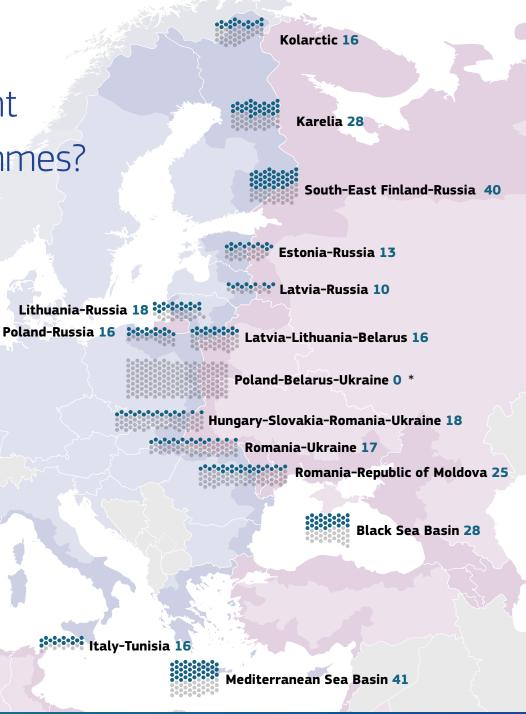
People-to-people cooperation



Cross-border infrastructure

Overall, one third of ENI CBC projects can be classified as appertaining to the large economic development sector, which represents the highest percentage among all the thematic clusters, both in terms of number of projects and, as we will see, in budget terms. Although the economic development interventions are quite well distributed among programmes, the ones contributing most in terms of number of projects are South-East Finland-Russia and Mediterranean Sea Basin, which together cover 27% of all ENI CBC economic development projects. In these two programmes, as well as in Poland-Russia and Italy-Tunisia, projects in this field represent more than half of the total number of operations which they have funded.

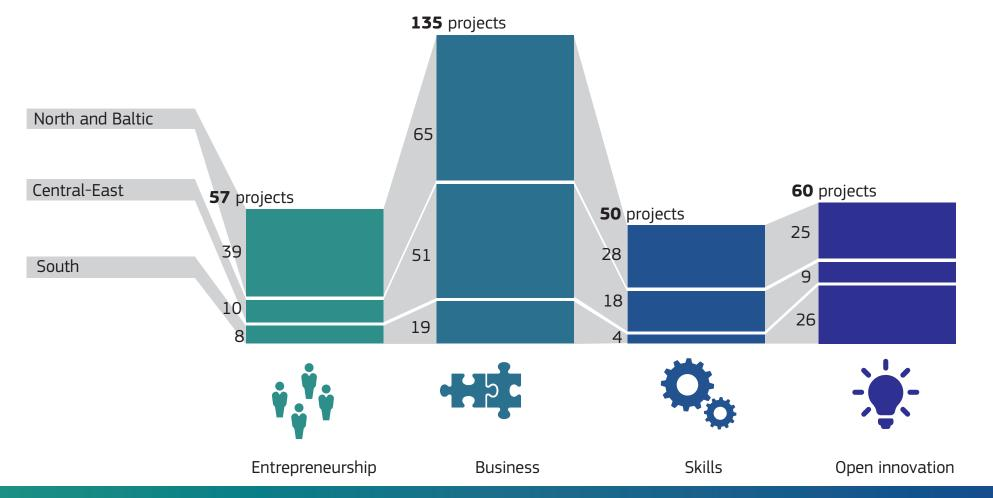
^{*} Although the Poland-Belarus-Ukraine Programme has not chosen economic development as its main topic, the programme has nevertheless carried out many interventions with important repercussions in the economic sector. First of all, the promotion of tourism and culture through 110 projects, 97 of which are micro-projects. For an analysis of these projects, please refer to the Outlook on projects addressing People-to-People cooperation in ENI CBC programmes, issued in January 2023.





How are the projects distributed through the economic development sub-clusters?

Almost half of the economic development projects (45%) address issues related to business development, 86% of which are implemented in the Northern (48%) and Eastern (38%) ENI CBC territories. The other three thematic sub-clusters absorb similar percentages, with less than 20% of projects each.



The Northern territories aggregate over half of the projects promoting economic development (52%).

Among these, over 66% deals with topics related to business or entrepreneurship development.

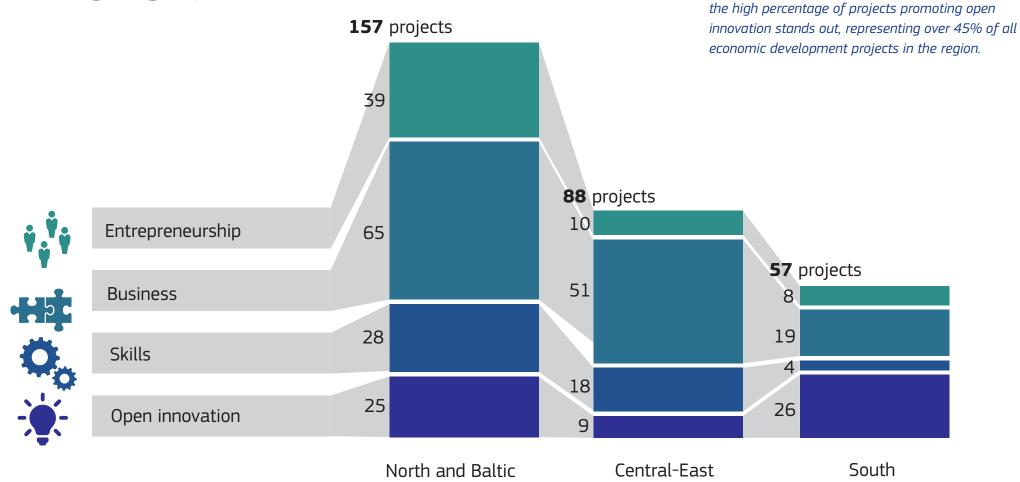
development of skills - over 20% among economic

development projects in this area - in the South

While the Eastern territories express a greater concentration of projects dedicated to the




How are the economic development projects distributed across geographical areas?





Projects

Which types of projects are used to address economic development cooperation?



More than 90% of projects addressing economic development are regular projects. In the economic development cluster there are also 14 micro-projects (11% of total micro-projects) and 7 large infrastructure projects (13% of the total), with an average budget of 5,0 M€. 8 capitalisation projects under the Mediterranean Sea Basin Programme address economic development and, despite their limited number, they represent 50% of all the capitalisation projects, with an average budget of 1,04 M€.

127

14

Micro-projects are small-scale projects which provide a short-term response (typically one year) requiring a smaller budget (under 80.000€ thresholds may differ). They are selected through dedicated calls with simplified procedures for selection, management and implementation, including simplified cost options (lump sums).

14 economic development projects

(11% of total micro-projects). Average budget for economic development projects = 59.000€ 273

Regular projects are the majority of ENI CBC's interventions, with a wide budget from 50.000€ to over 4M€, but which normally ranges from 0,5 to 2,5M€. Under this category, programmes include "standard projects", "strategic projects", "soft projects" and "hard projects".

273 economic development projects

(38% of all regular projects). Average budget for economic development projects = 1,0M€

52

7

Large infrastructure projects (LIP),

which are often selected using a direct award procedure, have been foreseen in eleven of the fiffteen ENI CBC programmes. They include hard construction and plant work and are normally large-scale projects from 2 to over 12M€.

7 economic development projects

(13% of all LIPs). Average budget for economic development projects = 5,0M€

16

8

Capitalisation projects are those projects gathering and building upon results of previous programmes / projects. They are normally promoted through specific calls for proposals.

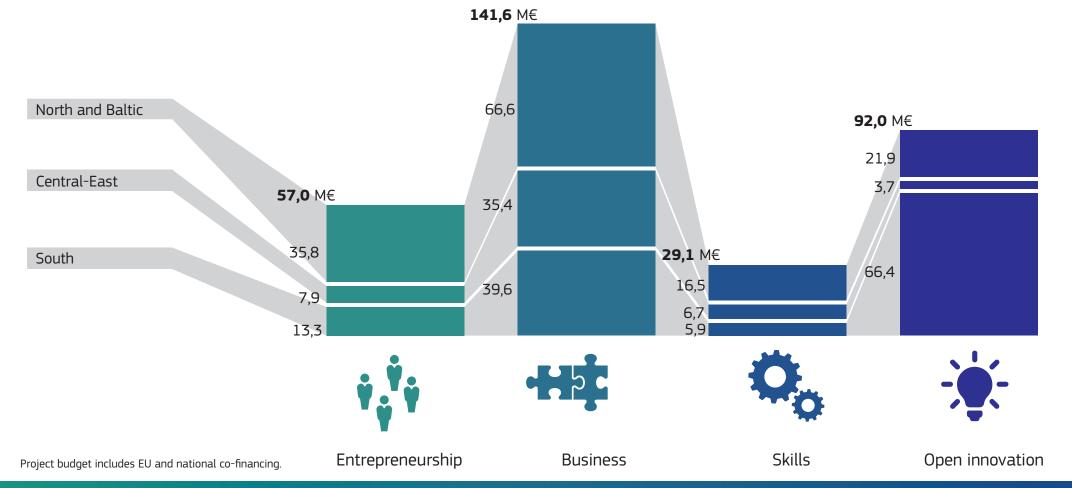
8 economic development projects

(50% of all capitalisation projects). Average budget for economic development projects = 1,04M€



How is the budget distributed through the economic development sub-clusters?

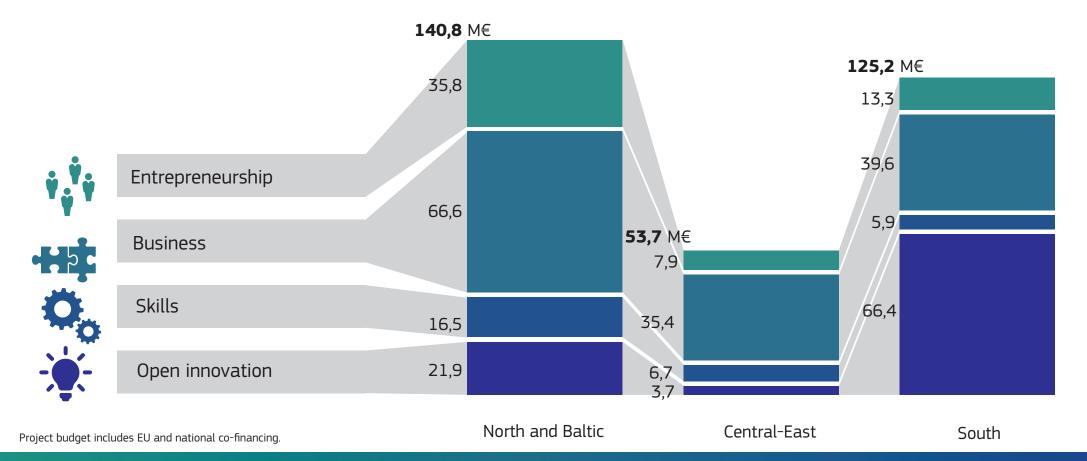
Open innovation involves the projects with the highest average budget (1,53 M€), while the sub-cluster promoting business development has the higher budget, but projects therein show an average budget of 1,05 M€. Projects promoting entrepreneurship have an average budget of 1,00 M€, while the subcluster on skills has the smallest share of budget and projects with the lowest average, equal to 582.000 €.





How is the budget of economic development projects distributed across geographical areas?

The Northern territories absorb 44% of the entire budget of economic development projects, followed by the South (39%) and the East (17%). It is clearly the South though that funds projects with a larger budget, which show an average of 2,2 M€ per project, especially dedicated to interventions addressing open innovation.

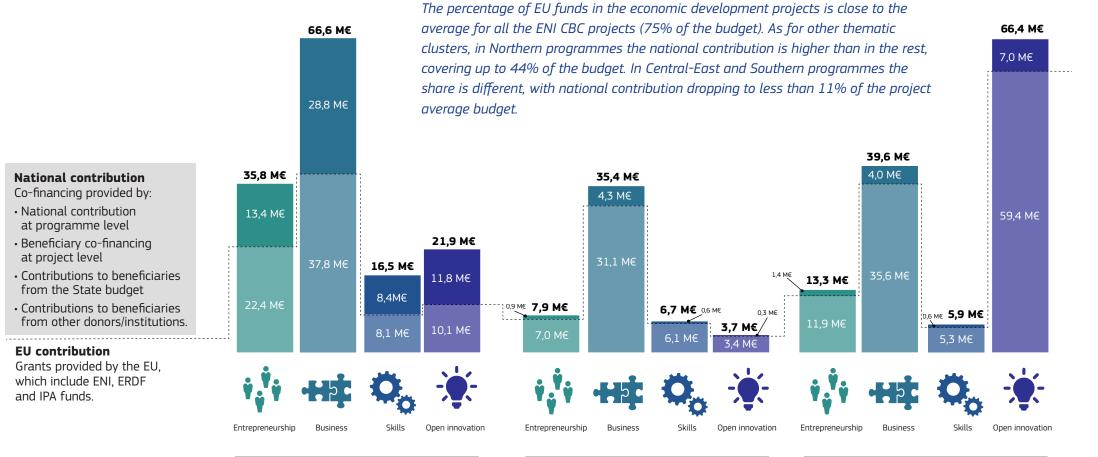


South



How are funds allocated and distributed among economic development projects?

North and Baltic



interregtesimnext.eu December 2023 12

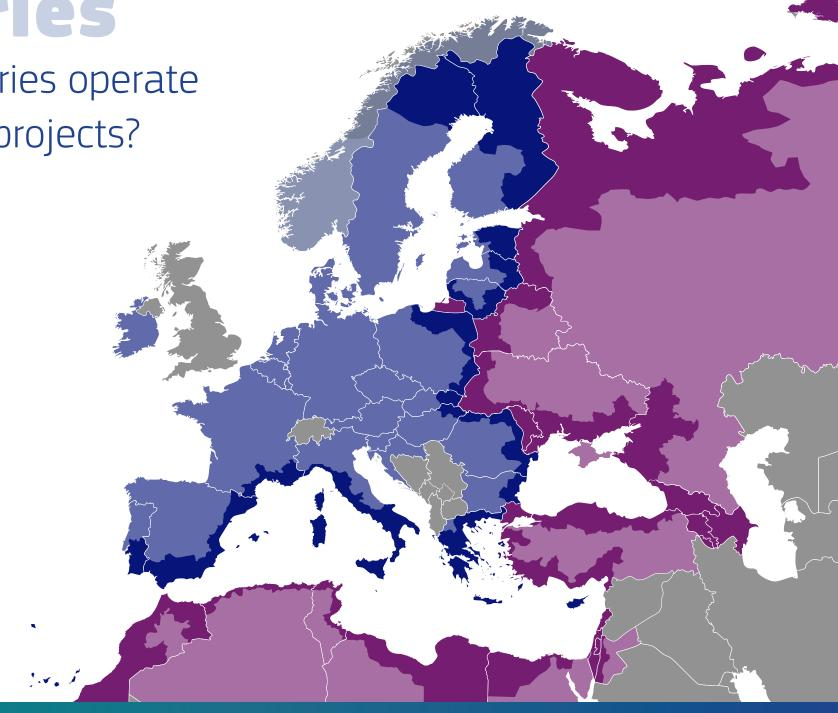
Central-East



In which territories operate more ENI CBC projects?

The following maps use the NUTS classification (Nomenclature of territorial units for statistics), a hierarchical system for dividing up the territory of the EU. The data analyses therein take into consideration the NUTS 2 scale, corresponding to basic European regions, or equivalent, for the application of regional policies.

Take a moment to browse the maps on the following pages zooming in on the different regions, to find out where cross-border cooperation takes place.






How are lead partners in economic development projects distributed across territories?

The territories with the greatest concentration of lead partners in economic development projects are located in Finland – Pohjois-ja Itä-Suomi and Etelä-Suomi – in the North-East of Romania and in Latvia.

The other territories with **over ten lead partners** in economic development projects are prevalently located in the North: Lithuania, Estonia and the Russian Federation (Saint Petersburg and Prionezhskiy rayons).



Organisations are counted every time they are engaged in a project. Therefore, they are counted more than once in case they implement more than one project.

How are partners in economic development projects distributed across territories?

The organisations involved in economic development represent the biggest share of the total number of partners involved in ENI CBC cooperation, approximately 38%. The highest concentration of partners can be found in several Northern regions, particularly in Pohjois- ja Itä-Suomi and Etelä-Suomi in Finland, in Latvia and in Saint Petersburg and Prionezhskiy rayons in the Russian Federation. Economic development is also addressed in the South, where a higher concentration of partners can be appreciated in regions like Cataluña in Spain, around Beirut in Lebanon or in Sicily (Italy), all regions which count more than twenty organisations involved in the sector. In the East, Romania, Ukraine and the Republic of Moldova host the regions with a higher concentration of partners, and we can find more than ten organisations working in this field respectively in Nord-Vest (Romania), Uzhhorods'kyi (Ukraine) and Chişinău (Republic of Moldova).




Organisations are counted every time they are engaged in a project. Therefore, they are counted more than once in case they implement more than one project.



Which territories have more partners active in promoting entrepreneurship?

The projects promoting entrepreneurship aggregate 21% of the partners involved in the economic development cluster. Regions with more than ten partners engaged in projects promoting entrepreneurship are Pohjois- ja Itä-Suomi (Finland), Saint Petersburg, Prionezhskiy, Pskovskiy and Gur'evskiy rayons (Russian Federation), Latvia, Estonia and Warmińsko-Mazurskie (Poland). Lower yet relevant numbers of partners engaged in entrepreneurship are present in Lithuania and around Helsinki (Finland) in the North, in the North-East of Romania and Chișinău (Republic of Moldova) in the East and in Northern Türkiye and Cyprus in the South.




Organisations are counted every time they are engaged in a project. Therefore, they are counted more than once in case they implement more than one project.



Which territories have more partners active in promoting business development?

The projects promoting business development aggregate 42% of the partners involved in the economic development cluster. Regions with more than ten partners engaged in projects promoting entrepreneurship are well distributed throughout Romania – in the South-East, the North-East and Nord-West; the list includes also Lazio (Italy) and Warmińsko-Mazurskie (Poland). Business development is well represented in many other regions, both in the East and in the South, and the ones in which at least five partners are involved are the following: Cataluña (Spain), Ramallah and Al-Bireh (Palestine), Wadi Essier (Jordan), Východné Slovensko (Slovakia), Észak-Alföld (Hungary), Beirut (Lebanon), Chişinău (Republic of Moldova), Tbilisi (Georgia), Sicily (Italy), Central Makedonia (Greece), Armenia, Tysmenyts'kyi (Ukraine) and Cité El Khadra (Tunisia).




Organisations are counted every time they are engaged in a project. Therefore, they are counted more than once in case they implement more than one project.



Which territories have more partners active in promoting skills?

The projects promoting skills aggregate 15% of the partners involved in the economic development cluster. The regions with **over ten partners** engaged in projects aimed at promoting skills are the territories of eastern Romania. Finland (Pohjois- ja Itä-Suomi, Etelä-Suomi), Russian Federation (Prionezhskiy and Saint Petersburg rayons) and Latvia. Other territories with at least three partners engaged in the promotion of skills are Izmail, Tysmenyts'kyi, Uzhhorods'kyi and Chernivets'ka (Ukraine), Central Makedonia, Attike and West Greece (Greece), the region of Bucharest and the North-West of Romania, Chişinău (Republic of Moldova) and Andalucía (Spain).




Organisations are counted every time they are engaged in a project. Therefore, they are counted more than once in case they implement more than one project.



Which territories have more partners active in promoting open innovation?

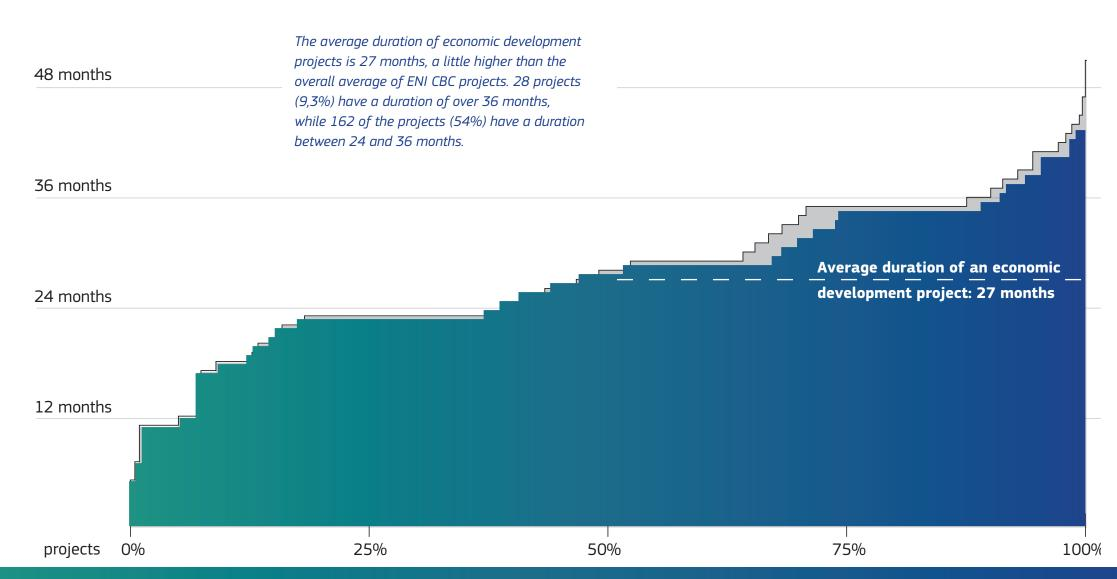
The projects promoting open innovation aggregate 22% of the partners involved in the economic development cluster. Regions with at least ten partners engaged in projects promoting open innovation are again Finnish territories (Pohjois- ja Itä-Suomi, Etelä-Suomi and Helsinki-Uusimaa), together with Prionezhskiy and Saint Petersburg rayons (Russian Federation), Cataluña (Spain), Beirut (Lebanon) and Sicily (Italy). Regions with at least **five partners** engaged in the development of skills are: Nord-Norge (Norway), Bab Bhar, Cité El Khadra and Ar-Raml (Tunisia), Wastiyyeh and Wadi Essier (Jordan), Severoiztochen (Bulgaria), the Eastern regions in Romania, Uzhhorods'kyi (Ukraine) and Sardinia, Tuscany and Lazio (Italy).



Organisations are counted every time they are engaged in a project. Therefore, they are counted more than once in case they implement more than one project.

Duration

Which is the duration of economic development projects?



in all ENI CBC projects.

The total number of partners involved in projects promoting economic development is 1.365,

equal to almost 38% of the partners involved

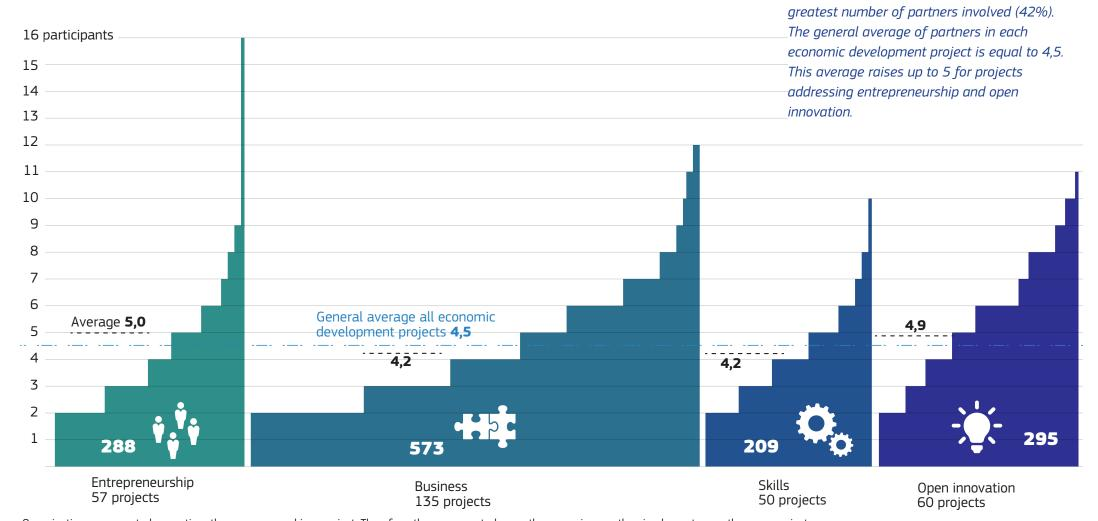
This is the highest percentage among all the

thematic clusters. Out of the four subclusters, business development is the one with the



artners

Which is the number of partners involved in economic development projects?

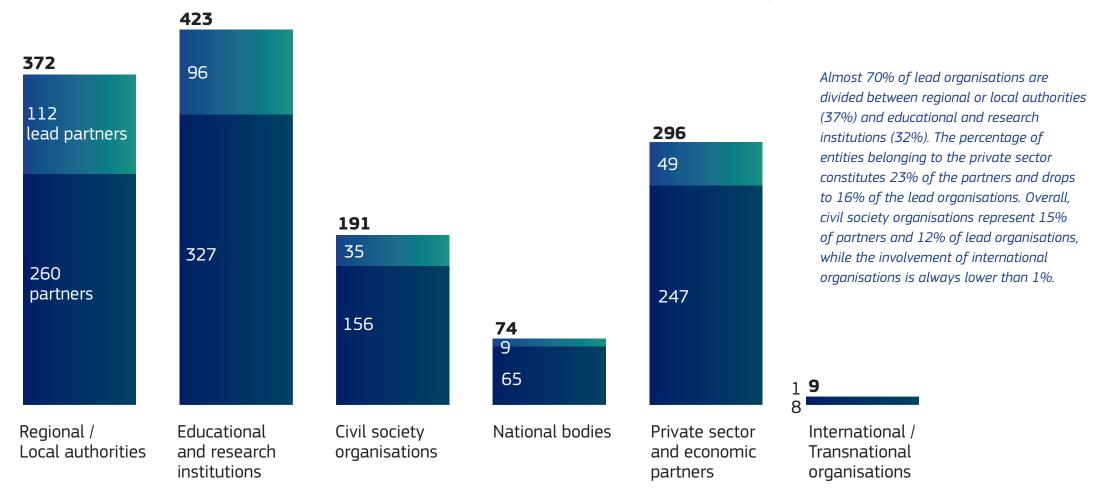


Organisations are counted every time they are engaged in a project. Therefore, they are counted more than once in case they implement more than one project.



artners

Which kind of organisation leads and implements economic development projects?



Organisations are counted every time they are engaged in a project. Therefore, they are counted more than once in case they implement more than one project.

Youth involvement in economic development projects





In which economic development sub-cluster is the Youth

more involved?

152 projects

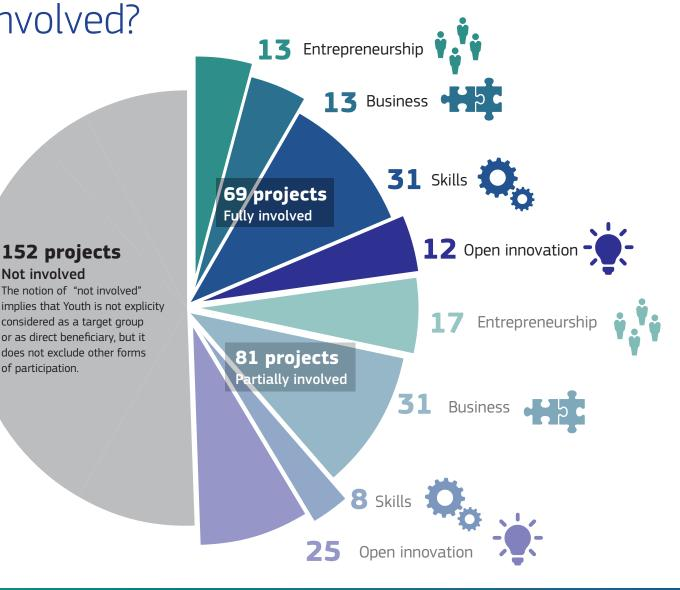
The notion of "not involved"

considered as a target group or as direct beneficiary, but it

does not exclude other forms

Not involved

of participation.



The involvement of the Youth in economic development projects is above the average, involving young people fully or partially in 50% of the projects, against 34% in all the ENI CBC projects. Their engagement is transversal to each sub-cluster, although with a clear concentration on skills (78% of projects addressing at least partially the Youth of which 62% fully), followed by projects on open innovation, with 62% of projects addressing Youth, fully or partially. Similarly, more than half of the projects addressing entrepreneurship focus fully or partially on young people (respectively, 23% and 30%).

Economic development projects, from ENI CBC to Interreg NEXT

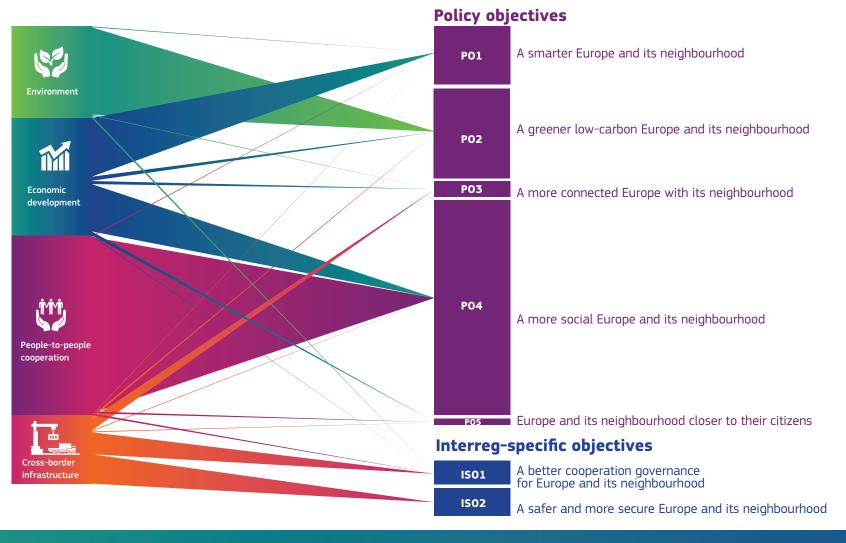




Interreg NE

How do ENI CBC projects fit into Interreg NEXT?

We simulate here that the ENI CBC projects operate based on the objectives for the programming period 2021-2027. The graph considers only seven Eastern and Southern Interreg NEXT programmes.



All ENI CBC projects show a high level of coherence and continuity with the 2021-2027 policy objectives (PO) and Interreg specific objectives (ISO).

P04. **P02** and **P01** are the policy objectives most covered by the ongoing projects.

The great majority of projects belonging to the economic development cluster are largely distributed between PO1 and PO4, the latter one absorbing 40% of them, especially when they address job creation, inclusive economy and, especially, the tourism and cultural sector.

Almost the totality of environmental projects converges into **PO2**.

Cross-border infrastructures is the cluster that has been more split into different POs and ISOs.



Interreg NEX

How do ENI CBC economic development

projects fit into Interreq NEXT? When assessing the relevance of the ENI CBC projects addressing

economic development in relation with the specific objectives (**SO**) foreseen for the Interreg NEXT 2021-2027 programming period, the first evidence shows the importance of the tourism and culture as a driving sector (**SO 4.6**), absorbing 37% of the projects.

Another 30% of projects is consistent with **SO 1.3** addressina the competitiveness of SMEs (16%) and **SO 1.4** developing skills for smart specialisation. industrial transition and entrepreneurship (14%).

The remaining portion of projects is distributed in other SOs: **SO 5.2** fostering the integrated local development including for rural and coastal areas (9%), **SO 4.2** promoting inclusive and quality services in education (7%) and **SO 1.1**. enhancing research and innovation capacities (7%).



Policy objectives

PO1 A smarter Europe and its neighbourhood

- SO 1.1 Enhancing research and innovation capacities and the uptake of advanced technologies
- SO 1.2 Reaping the benefits of digitisation
- SO 1.3 Enhancing growth and competitiveness of SMEs
- SO 1.4 Developing skills for smart specialisation, industrial transition and entrepreneurship
- SO 1.5 Enhancing digital connectivity

PO2 A greener low-carbon Europe and its neighbourhood

- SO 2.1 Promoting energy efficiency measures
- SO 2.2 Promoting renewable energy
- SO 2.6 Promoting the transition to a circular economy
- SO 2.7 Enhancing biodiversity, green infrastructure in the urban environment, and reducing pollution

PO3 A more connected Europe with its neighbourhood

- SO 3.1 Developing a climate resilient, intelligent, secure,
- SO 3.2 Developing and enhancing sustainable, climate resilient, intelligent and intermodal mobility, including improved access to TEN-T

PO4 A more social Europe and its neighbourhood

- SO 4.1 Enhancing the effectiveness and inclusiveness of labour markets and access to quality employment
- SO 4.2 Improving access to inclusive and quality services in education, training and life-long learning
- SO 4.5 Ensuring equal access to health care through developing infrastructure, including primary care
- 112 SO 4.6 Enhancing the role of culture and sustainable tourism

PO5 Europe and its neighbourhood closer to their citizens

- SO 5.1 Fostering the integrated and inclusive social, economic and environmental development, culture, natural heritage, sustainable tourism and security in urban areas
- SO 5.2 Fostering the integrated and inclusive social, economic and environmental local development, culture, natural heritage, sustainable tourism and security in areas other than urban areas

Interreg-specific objectives

ISO 1 A better cooperation governance for Europe and its neighbourhood

ISO 1.6 Other actions to support better cooperation governance

Do you want to know more?

Stay tuned and check <u>interregtesimnext.eu</u> for further thematic insights on the ENI CBC and Interreg NEXT projects and programmes.